

Vista Threshold





Compliance to standards	ICAO: International Civil Aviation Organization, Aerodromes, Annex 14, Vol. 1 IEC TS 61827: Electrical installations for lighting and beaconing of aerodromes. Characteristics of inset and elevated luminaires used on aerodromes and heliports	
Application	Elevated Directional GREEN LED lights indicating the threshold of the Airport runway, low and medium intensity according ICAO. The VISTA design has been done in such way as to provide maximum safety. It is a reliable and flexible product, being easy to fit into any kind of infrastructure.	
Features	Designed and built with simplicity and ease of maintenance in mind. High power LED technology Lightweight, low-energy and environment friendly lighting fitting. Extensive use of aluminium alloys reduces fitting weight and eases handling in the field.	
Product Code	AL - 102 - 03 - GR Series Indicator (Airfield Lighting) Product Indicator LEDs Number LEDs Light Colour (green)	AL 102 03 GR



Description

Housing - Powder coated aluminium RAL 1004 (aviation yellow)

Dispenser - clear polycarbonate

Cable gland - nickel plated brass

Fasteners - stainless steel

Light fixtures are provided with anti condensation valve.



Environment

Temperature range:

Degree of protection:

Ka tested:

 -55° to $+55^{\circ}$

IP X8

Salt mist

Mounting

Φ160mm ElectroMax Shallow Base



Mounted on Φ260mm Base with Frangible Coupling



Φ8" IEC type Shallow Base with Adapter Ring



Mounted on Pyramid





Power consumption:


Low intensity- 5W Medium intensity- 5W

Power supply:

90-230V, 50/60HZ - non dimmable 1.4A DC- dimmable: 100%, 30%, 10%

Electrical Connections

Electrical Characteristics



Types of power supply:

230V AC directly from mains power supply
Live (brown)
Neutral (blue)
Ground (green/yellow)

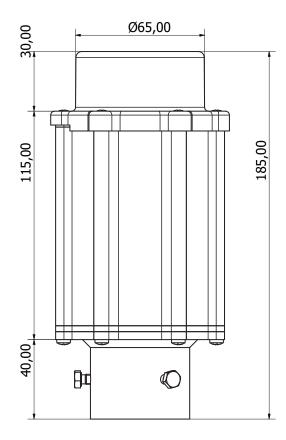
1.4A DC power supply from controller with 2 core cableV+ (red mark)V- (blue mark)

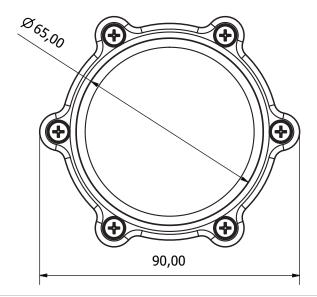


Diameter: 65 mm **Total height:** 185 mm **Weight:** 1 kg

Mechanical Characteristics

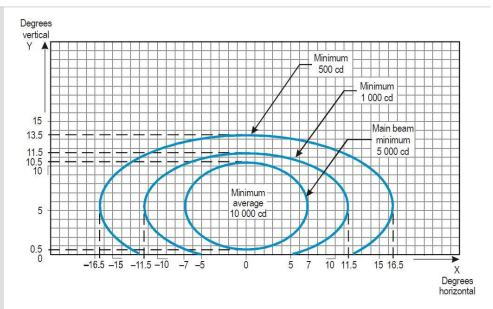
5







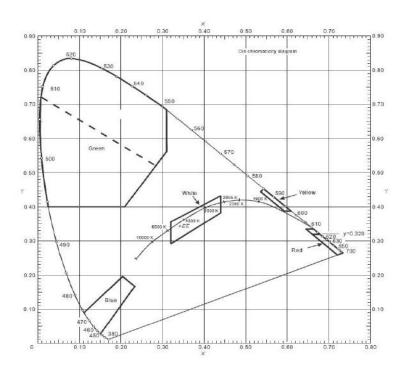
Photometric Characteristics



ICAO requirements Annex 14 Vol.1 Fig. A2-4.

Low intensity: 10%

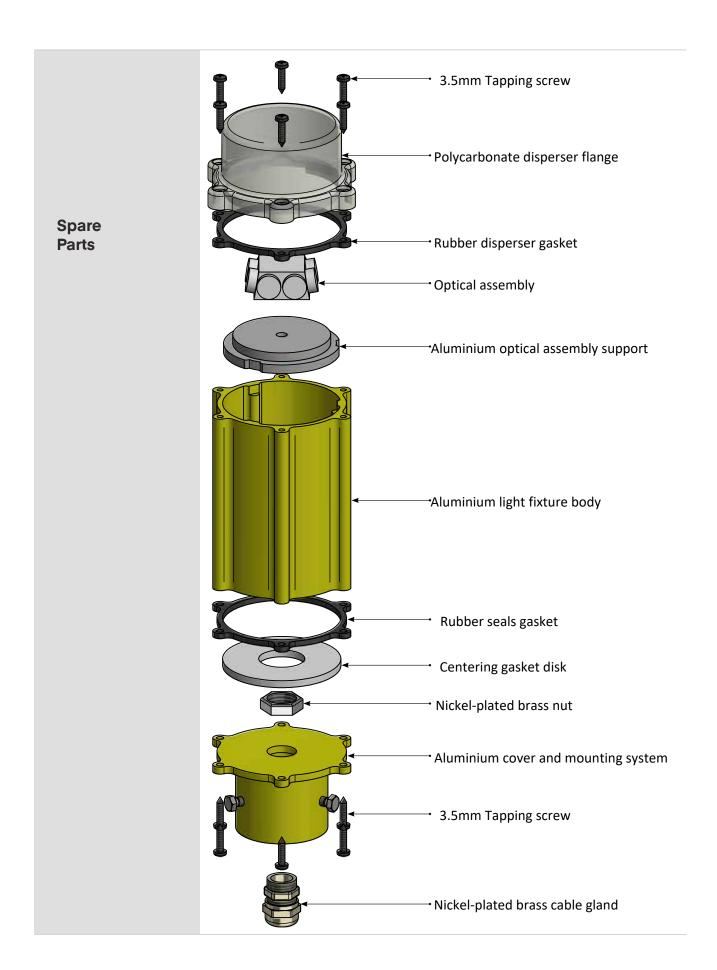
Average main beam 1000cd **Medium intensity: 30%**Average main beam 3000cd



The measured trichroamtic coordinates correspond to colour range requirements in:

ICAO Annex 14 - Aerodromes Vol.1, ig, A1-1b. Colours for aeronautical ground lights (solid state lighting)







To order accessories please call our customer support. For contact details please refer to our website - www.signalight.com

Accessory

#	NAME - SERIES	PRODUCT CODE	IMAGE
1	Φ32 mm Coupling Tube	AL-100-AX	
2	Frangible Coupling	AL-101-AX	
3	Φ260mm Base Plate	AL-102-AX	
4	Mounting Flange	AL-103-AX	
5	ElectroMax Standard Φ160mm Shallow Base	AL-104-AX	
6	Adapter Ring for 8" Shallow Base	AL-105-AX	
7	Φ160mm Surface Mounted Base	AL-106-AX	
8	IP68 Electrical Junction Box	AL-107-AX	
9	Φ160mm Shallow Base Installation Jig	AL-108-AX	
10	Cable with connector KDC501 EFLA	AL-122-AX	



+40 254 515 465 office@signalight.com

36 Lunca Street, Petrosani, Hunedoara County, Romania

www.signalight.com