

# Vista Runway Edge





Compliance to standards	ICAO: International Civil Aviation Organization, Aerodromes, Annex 14, Vol. 1 IEC TS 61827: Electrical installations for lighting and beaconing of aerodromes. Characteristics of inset and elevated luminaires used on aerodromes and heliports	
Application	Elevated Bidirectional and omnidirectional Runway EDGE and circling lights indicating the edge of the Airport runway, low and medium intensity according ICAO.  The VISTA design has been done in such way as to provide maximum safety.  It is a reliable and flexible product, being easy to fit into any kind of infrastructure.	
Features	Designed and built with simplicity and ease of maintenance in mind.  High power LED technology  Lightweight, low-energy and environment friendly lighting fitting.  Extensive use of aluminium alloys reduces fitting weight and eases handling in the field.	
Product Code	AL - 103 - 06 - WH/YE  Series Indicator (Airfield Lighting) Product Indicator LEDs Number LEDs Light Colour (white/yellow)	AL 103 06 WH/YE



### **Description**

**Housing** - Powder coated aluminium RAL 1004 (aviation yellow)

**Dispenser** - clear polycarbonate

Cable gland - nickel plated brass

Fasteners - stainless steel

Light fixtures are provided with anti condensation valve.



Temperature range:

Degree of protection:

Ka tested:

- 55° to +55°

IP X8

Salt mist



Φ160mm ElectroMax Shallow Base



Mounted on Φ260mm Base with Frangible Coupling



Φ8" IEC type Shallow Base with Adapter Ring



Mounted on Pyramid





**Power consumption:** Low intensity- 9W


Medium intensity- 13W

**Power supply:** 90-230V, 50/60HZ - non dimmable

1.4A DC- dimmable: 100%, 30%, 10%

**Electrical Connections** 

### Electrical Characteristics



### Types of power supply:

230V AC directly from mains power supply

**Live** (brown)

Neutral (blue)

Ground (green/yellow)

1.4A DC power supply from controller with 2 core cable

V+ (red mark)

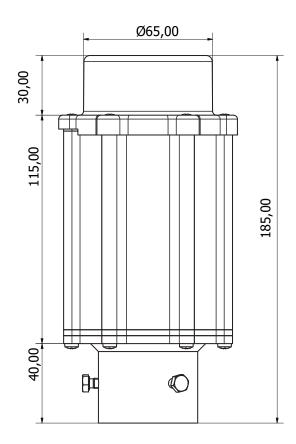
**V-** (blue mark)

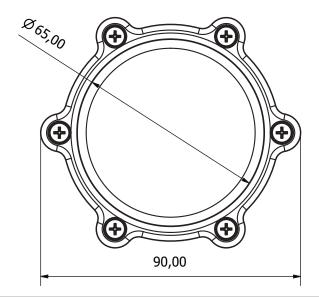


**Diameter:** 65 mm **Total height:** 185 mm **Weight:** 1 kg

### Mechanical Characteristics

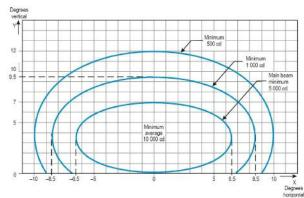
5





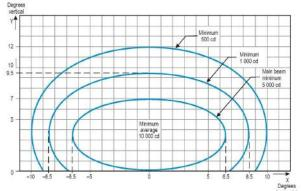


### Photometric Characteristics



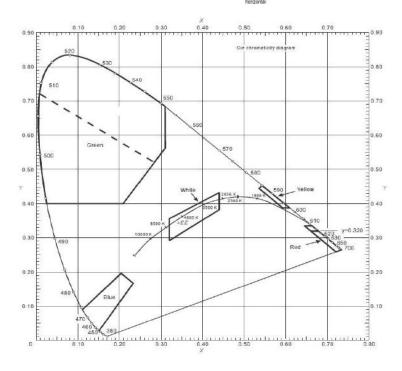
#### ICAO requirements Annex 14 Vol.1 Fig. A2-10. WHITE

Low intensity: 10%
Average main beam 1000cd
Medium intensity: 30%
Average main beam 3000cd



#### ICAO requirements Annex 14 Vol.1 Fig. A2-10. YELLOW

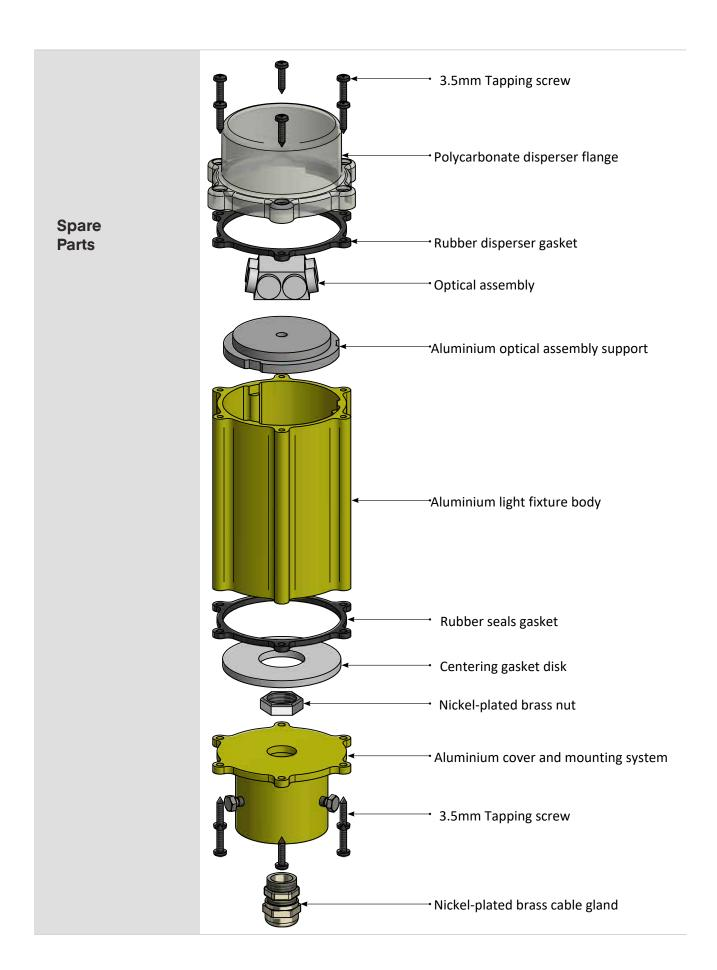
Note for yellow: multiply values by 0.40.



The measured trichroamtic coordinates correspond to colour range requirements in:

ICAO Annex 14 - Aerodromes Vol.1, ig, A1-1b. Colours for aeronautical ground lights







To order accessories please call our customer support. For contact details please refer to our website - www.signalight.com

### Accessory

#	NAME - SERIES	PRODUCT CODE	IMAGE
1	Φ32 mm Coupling Tube	AL-100-AX	
2	Frangible Coupling	AL-101-AX	
3	Φ260mm Base Plate	AL-102-AX	
4	Mounting Flange	AL-103-AX	
5	ElectroMax Standard Φ160mm Shallow Base	AL-104-AX	
6	Adapter Ring for 8" Shallow Base	AL-105-AX	
7	Φ160mm Surface Mounted Base	AL-106-AX	
8	IP68 Electrical Junction Box	AL-107-AX	
9	Φ160mm Shallow Base Installation Jig	AL-108-AX	
10	Cable with connector KDC501 EFLA	AL-122-AX	



## +40 254 515 465 office@signalight.com

36 Lunca Street, Petrosani, Hunedoara County, Romania

www.signalight.com